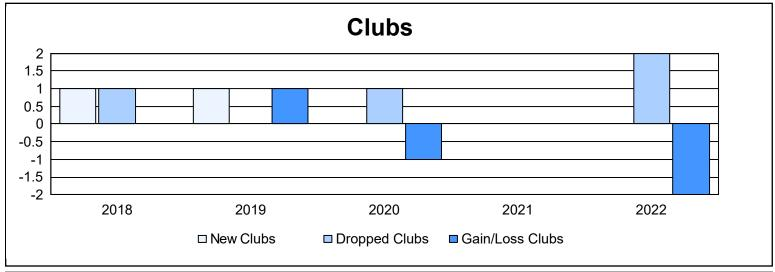
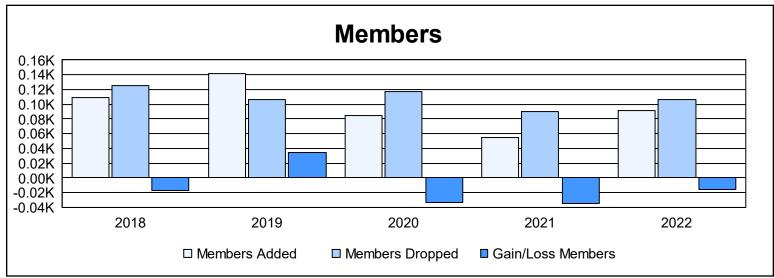
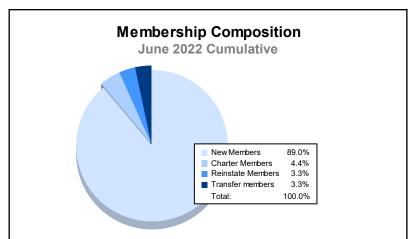
District 112 B

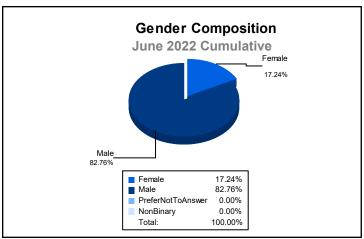
As of June 2022 Cumulative

Year	New Clubs	Dropped Clubs	Gain/ Loss Clubs	New Members	Charter Members	Reinstate Members	Transfer Members	Total Member Added	Total Members Dropped	Gain/ Loss Members
2017-2018	1	1	0	75	21	5	8	109	126	-17
2018-2019	1	0	1	111	24	4	2	141	106	35
2019-2020	0	1	-1	79	0	0	5	84	117	-33
2020-2021	0	0	0	49	0	2	4	55	90	-35
2021-2022	0	2	-2	81	4	3	3	91	107	-16
Average	0	1	0	79	10	3	4	96	109	-13









MBR0065 Page 2 of 2 6/8/2023 7:56:34AM